# **CDP SCORE REPORT - WATER SECURITY 2022**



#### **ALLEGRO MICROSYSTEMS, INC.**

Region North America

Country/Area United States of America

**Questionnaire** General

Activity Group Electrical & electronic equipment

The CDP Score Report allows companies to understand their score and indicate which categories require attention to reach higher scoring levels. This enables companies to progress towards environmental stewardship through benchmarking and comparison with peers, in order to continuously improve their water governance. Investors will additionally receive a copy of the CDP Score Report upon request. For further feedback please contact your account manager or your key CDP contact.

#### Your CDP score

### Average performance







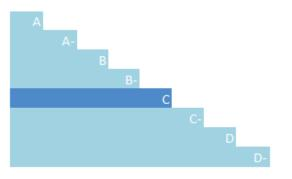


Electrical & electronic equipment

North America

**Global Average** 

#### UNDERSTANDING YOUR SCORE REPORT



ALLEGRO MICROSYSTEMS, INC. received a C which is in the Awareness band. This is lower than the North America regional average of B-, and lower than the Electrical & electronic equipment sector average of B-.

Leadership (A/A-): Implementing current best practices

Management (B/B-): Taking coordinated action on water issues

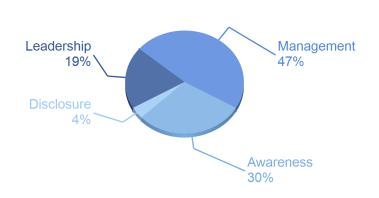
Awareness (C/C-): Knowledge of impacts on, and of, water issues

Disclosure (D/D-): Transparent about water issues

#### **ACTIVITY GROUP PERFORMANCE**

**Electrical & electronic equipment** 

Your company is amongst 30% of companies that reached Awareness level in your Activity Group.



A sample of A-list companies from your Activity Group:

ARÇELİK A.Ş.

Delta Electronics, Inc.

**Denso Corporation** 

Flex Ltd.

FUJIFILM Holdings Corporation

# **CDP SCORE REPORT - WATER SECURITY 2022**



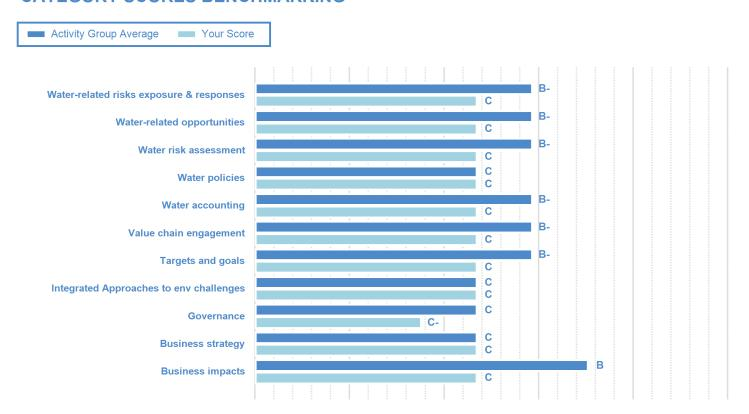
#### **CATEGORY SCORES**



If a company scored C or below, they will not have been scored for Management or Leadership points (the dark blue line represents this).

Please download the **CDP Scoring Introduction** for more information.

## **CATEGORY SCORES BENCHMARKING**



Each category score in the bar chart represents the progression within each scoring level. The Context and Verification categories have not been included for category score breakdown as they are not scored at both Management and Leadership levels.

Scoring categories are groupings of questions by topic. They are sub-groups of the 2022 questionnaire modules and are consistent across all sectors. Weighting applied to each category varies across sectors to highlight the areas most important to environmental stewardship in specific sectors.

To find out more about category weightings for each sector, please download the 'CDP Scoring Categories and Weighting' documents.